VIGILITECH ®



facts about MARTA

Introduction

MARTA (Monitoring Animals in Research with Technology and Application) uniquely combines real-time monitoring of vital signs and the collection of high-quality monitoring data with utmost care and minimal distress for animals. MARTA detects and measures heart rate, breathing rate and temperature without contact in anaesthetised laboratory animals. MARTA is designed to bring high sensitivity, reliability, and flexibility to any workflow.

mice used for scientific purposes annually

500 000 in Switzerland

10.5 M in the EU (& Norway)

111 Min the US

192 M globally

Innovative high-quality research is crucial to increase the understanding of the causes leading to neurodegenerative diseases such as Alzheimer's disease, Parkinson's disease, and dementia. With life expectancy on the rise, it is important to understand the origins and to develop new treatments. Animals are still needed in basic research. Over 95% of animals used in research are mice & rats.

We save you animals, time and money

SAVINGS PER YEAR 27'000 CHF

17'000 CHF

save personal costs

3'500 CHF

save material costs

6'500 CHF

save working hours

429 hours

save 65 animals

The savings are calculated for a lab of 10 people performing daily research (0.5 experiment/person/day). Savings per year include 20 minutes per experiment, 429 working hours (personal costs of CHF 17'000), reduced animal drop-out rates by 5% (saves 65 mice and CHF 6'500 price incl. housing), reduced materials by CHF 3'500.

The protection and welfare of laboratory animals is an area covered by the Swiss and EU legislation. The 3R principles (Replace, Reduce and Refine) must be always considered systematically while conducting research. Thus, close monitoring of vital signs is increasingly important to maximise the likelihood of successful surgical outcomes. MARTA is the first refinement product on the market fulfilling the stipulated quality standards.

MARTA compared with ECG-measurements

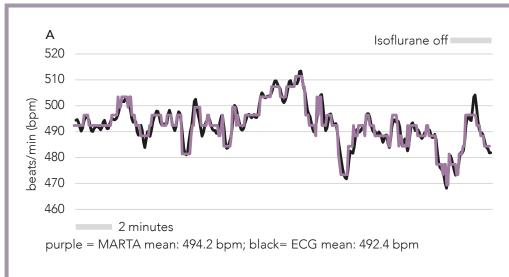
Application

basic research

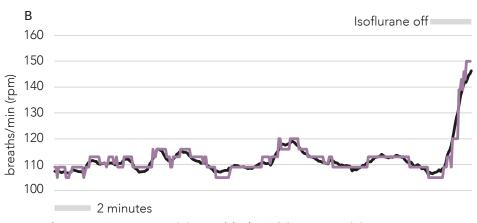
neuroscience

imaging

surgeries



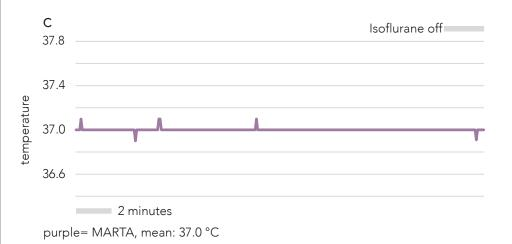
The figures A-C show an example data set of heart rate (bpm) and breathing rate (rpm) and temperature from C57BL/6 mice with 2 % isoflurane anaesthesia. Statistical analysis showed a calculated deviation for heart and breathing rate with MARTA of <1 % compared to ECG (15 recordings; N=5, C57BL/6). MARTA is a novel way to measure heart & breathing rate less invasively during all steps of animal studies.



MARTA is designed for in-vivo studies such as surgeries and/or imaging with anaesthetised mice. For stereotaxic surgery, MARTA pad is compatible with the Kopf Instruments Model 900 Small Animal Stereotaxic Instrument.

purple = MARTA mean: 112.2 rpm; black= ECG mean: 112.3 rpm

Preferably, MARTA is used with isoflurane anaesthesia (1.5-2%). Inhalant anaesthetics are strongly recommended in mice to finely regulate, change anaesthetic depth, and minimize experimental variables due to animal distress.



key features and benefits

MARTA pad

You can place animals on MARTA pad and start real-time monitoring instantly. Vital signs such as heart and respiration rate are continuously monitored, and the animals' temperature is regulated during all steps of your animal studies. There is no distortion due to separate sensors for heart and breathing rate.



390-900 bpm

breathing rate
37.5-225 rpm

temperature 30-45 °C

expected heart rate for mice is between 400-550 beats/minute and is dependent on strain & age.

expected breathing rate for mice is between 50-150 breaths/minute and is dependent on strain & age.

expected body temperature for mice is between 36.5-37.5 °C.

Technical Data length 162.0 mm 92.0 mm width height 31.2 mm weight 625 a service life 4 years battery lifetime 3 h screen size 1.54" dimensions 45.24 x 29.14 mm

dimensions

45.24 x 29.14 mm

resolution

128 x 64 pixel

screen

Oel Display Modul

touch fields

8

YES

put and play waterproof and fully sterilisable CE conformity for medical devices 60601

NO

electrodes optical sensors extra monitors

tested mouse strains C57BL/6 BALB/C RjOrl:SWISS

monitoring starting time

animal positions belly-down side (2024) belly-up (2024) 16 sec

MARTA pad and MARTA app are communicating via Bluetooth. Pair your smartphone, tablet, or computer with your MARTA pad. Once your devices are paired, MARTA pad will start automatically with the vital signs data transfer.

key features and benefits

MARTA app

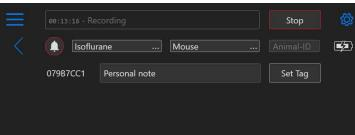
MARTA app visualises, collects, stores and exports sensitive high-quality monitoring data (heart rate, respiration rate and temperature) with a few clicks. You can start collecting data within seconds and use the exported data for instant analysis. A virtual assistant supports you before, during and after animal studies and reports anomalies with an alarm signal. This allows you to recognise animals' distress better and to improve the animals' wellbeing.

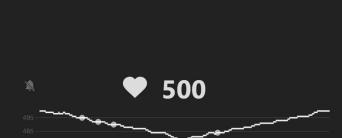
YES

sensitive research data data stored securely and locally virtual assistant reports health-related issues

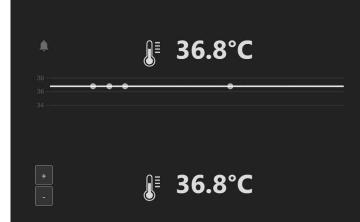


paper-based data collection incomplete monitoring signal loss due to contact for further analysis and publications









Monitoring verview

top row (left to right)

Three lines: list with recent recordings for instant export as .csv files. Real-time recording in hours:minutes:seconds. You can tap «Stop» to stop the recording. Cog wheel: Settings: Here you can set your alarm sets with your own bandwidths for each vital sign (heart rate, respiration rate and temperature).

middle row (left to right)

Red circle with bell: virtual assistant is on. You can choose your anaesthesia protocol, your animal species, and an animal ID. Battery status.

bottom row (left to right)

Your MARTA ID. You can add personal notes by setting tags.

Real-time data collection

Heart rate, breathing rate and temperature are shown over time. The dots on the curves show your added personal notes.

Red area: The virtual assistant detects deviating vital signs (here breathing rate) beyond the defined bandwidths and warns with an acoustic and visual alarm signal. You can stop the acoustic alarm by tapping on the red area. The visual alarm will stay active until the vital signs are back within the defined bandwidths.

You can manually change the temperature by tapping «plus» or «minus» to raise or reduce the temperature of your MARTA pad.

With MARTA app you always have control over your animals' vital signs. You can focus on your work because MARTA does the rest.

key features and benefits



You have the possibility to pair several MARTA Pads with MARTA App. The pads are displayed in individual tiles in the pad overview. You can switch between two views. There is a tile view and a list view.

MARTA box

MARTA box can be placed on MARTA pad for pre- & post-anaesthetic monitoring. Once animals are fully anaesthetised, MARTA box can be removed easily from MARTA pad. Animals do not need to be touched or moved. MARTA box is leakproof and sterilisable. It is compatible with all commonly used gas mixtures.





MARTA rec

The flexible probe must be inserted into the animal and the micro-USB plug must be connected to MARTA pad for closed loop temperature control. MARTA rec guarantees an accuracy of 0.1°C. It is fully sterilisable. MARTA rec is only compatible with MARTA pad.





What costumers say about MARTA

"MARTA made my daily research so much easier. MARTA is an all-in-one put and play solution for vital measurements. It allows observing the animal without having visual contact. MARTA is more stable under anaesthesia than other products since isoflurane levels can be adapted upon vitals monitored by MARTA." (researcher, UZH)

"MARTA is easy to use without any cables. It allows moving the animal without losing the monitoring. The reacquisition of monitoring happens in a few seconds. MARTA solved what was not doable before. We have better survival and recovery rates for animals in our studies and a better CoC (Culture of Care)." (head of lab, ETH)

"MARTA is easy to use and to clean. MARTA reacts promptly to changes in heart and breathing rate. With MARTA, we don't have to write down data anymore. Data is stored and instantly ready for analysis and publications. It solved general monitoring problems with previous equipment." (researcher, UZH)

"Preparation time is less time consuming, and animals are less stressed. The temperature is more stable. We use less animals since adopting MARTA." (researcher, Swiss pharmaceutical company)

Choose well, choose MARTA

nobody monitors like MARTA

Vigilitech has the Swiss Label for quality Swiss products and services. We manufacture our products and services such as software, digital services, and hosting exclusively in Switzerland and therefore meet the Swiss quality standards. MARTA also has the CE conformity for medical devices 60601.









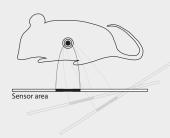


Swiss digital services

Swiss hosting

Swiss made software

CE conformity



Until now, animals have been monitored through direct skin contact with electrodes or optical sensors. Vigilitech has developed a novel capacitive sensor technology for monitoring of vital signs without contact. The technology is patented.

MARTA in use







Smart products and intuitive software for contact-free vital sign monitoring

service package and warranty

We will ensure an easy and successful implementation with MARTA across your organisation after purchase. Software updates after purchase are included. Warranty is 24 months from the date of purchase.



Vigilitech AG Im Stöckli 12 CH-9410 Heiden info@vigilitech.com